My ABC Book of Digraphs



This book belongs to:

Digraphs

A digraph is a combination of two letters than make one sound. Consonant digraphs are sounds with two consonants working together. This book practices some of the most common consonant digraphs.

Here are some actions to use as you read the book:

SH: hold you finger to lips, shhhhh

CH: chop the side of your hand into the palm of your other hand

TH (unvoiced like thumb and three): thumbs up

TH (voiced like there and the): point into the distance

PH: pinky and thumb out, hold fist up to your ear like a phone

NG: move arms like a conductor, sign language for music

WH: hands palm up, shrugging shoulders

CK: tick your finger around in a circle like the hands of a clock

KN: point to the ground, commanding to kneel

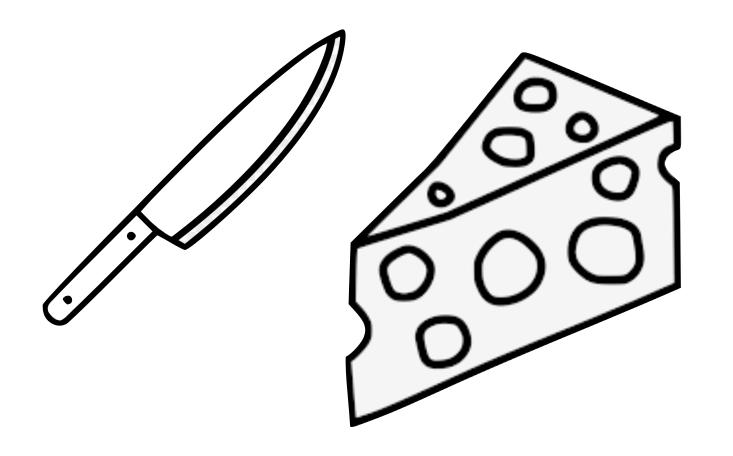
WR: hold and imaginary pencil and write in the air

GH: make muscles

SH says sh SH says sh Shh, no shouting! Shh, no shouting! Sh - sh - sh



CH says ch
CH says ch
Chop the cheese
Chop the cheese
ch - ch - ch



TH says th TH says th Thumbs up Thumbs up th - th - th TH also says th TH also says th Over there! Over there! th - th




PH says f
PH says f
Phone call!
Phone call!
f - f - f



NG says ng NG says ng Sing a song Sing a song ng - ng - ng



WH says w
WH says w
Which whale?
Which whale?
w - w - w




CK says k
CK says k
Tick, tock
Tick, tock
k - k

(only used after a short/baby vowel sound, I call ck the babysitters as they need teamwork to take care of the baby vowel)

KN says n KN says n Kneel knight Kneel knight

n-n-

WR says r
WR says r
Writers write
Writers write
r - r - r



GH says f GH says f Rough and tough Rough and tough f - f - f



(end of words only)